

b) \Box_{a} \sim $\Lambda^{2^{5b}}$ $\subset \langle \cap^{c} \circ \rangle^{c}$ Building N_{unavul} Together N_{unavul} iuqatigiingniq Bâtir le N_{unavul} ensemble

2018 POPULATION ESTIMATE OF THE BATHURST CARIBOU HERD

(Rangifer tarandus groenlandicus)

Lisa-Marie Leclerc, Kitikmeot Regional Biologist



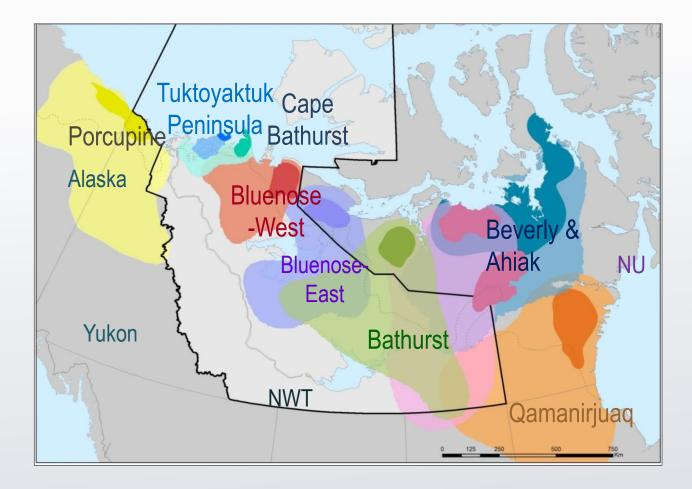


The Department of Environment (DOE) would like to inform the Board of the 2018 estimate of Bathurst Caribou herd and ask the board to make a decision on the proposed management recommendations



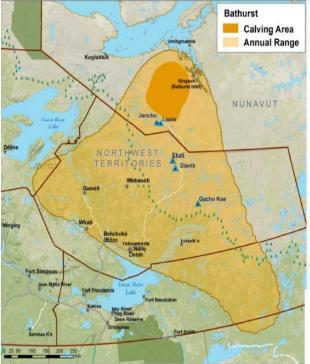


Barren-Ground Caribou Herd Ranges & Calving Grounds

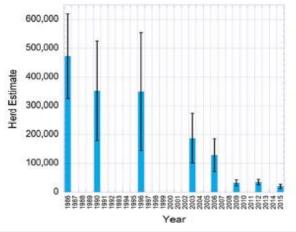








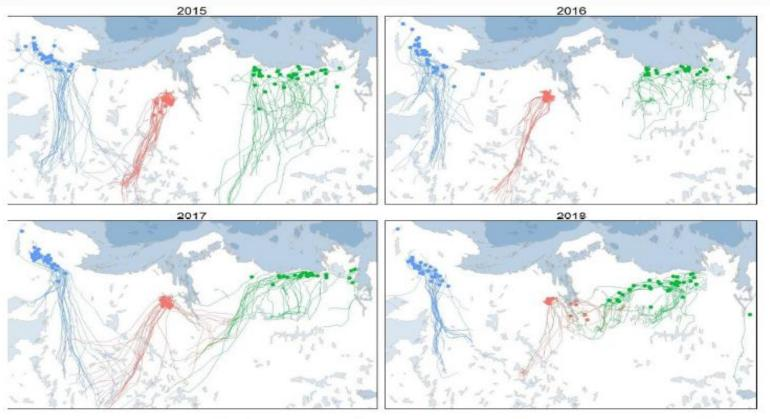
- The Bathurst herd's calving grounds are located in Nunavut
- The Bathurst caribou herd reached peak estimates at 472,000 animals, in 1986
- The herd initially declined slowly in the 1990s and then more rapidly after 2003







Collared caribou locations - 2018

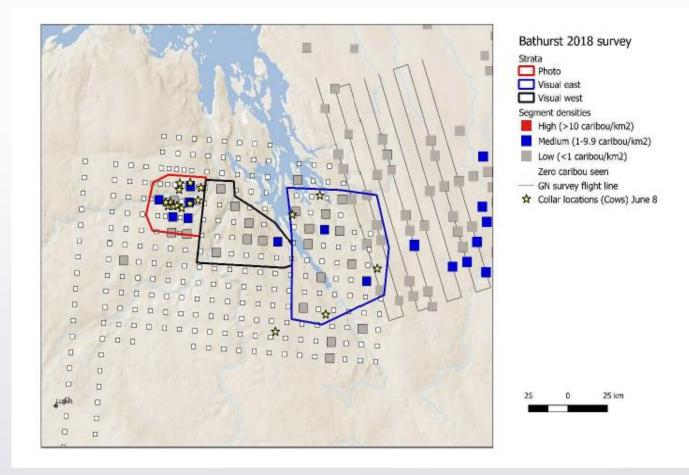


Herd • Bathurst • Beverly • Bluenose-East



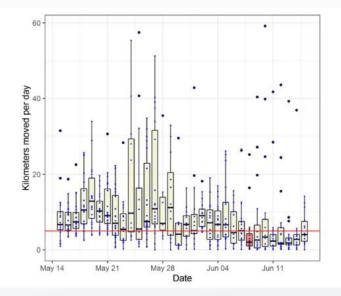


Reconnaissance Survey- June 5-7, 2018





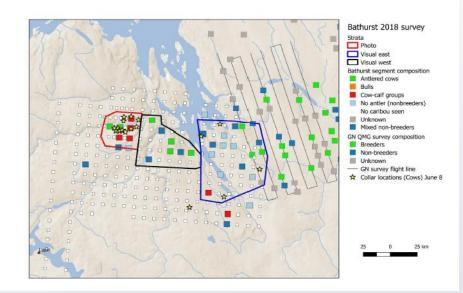




Movement rates of female collared caribou before and during calving in 2018.

Before flying the visual strata (coloured boxes), we examined daily movement rates of female cows, and collared caribou locations within the strata.

The visual survey needs to be done no later than 3-4 days after the reconnaissance survey.



Location of collared Bathurst female caribou and movements, up to June 8, 2019 7





Photo Strata

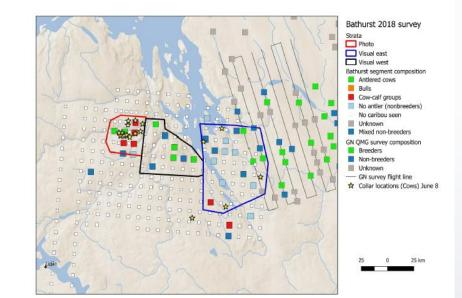
Strata, identified as high density (red), are flown at a higher percentage of coverage (56%) by a photo plane.

Surveyors then count caribou on each photo to generate a more precise number.

*

SGREENLINK

Cambou Bathurst Lines 1:15 1:50,001



	and the second se	No. of the other states	The Asia	のないです	たの語言にある	教室の構成	あるまで	しいがないよう	語を見たる	いりついたと	いたのにあ	A STATE OF A	
			こうちょう かいの ないない たいたい たいかい かいたい			ないというというというないというとなってい		のはないのであるというというというと	いたというというないであったのであったとう	シアのあるというというないという			NAMES OF A DAY OF A D



Calving ground and Fall composition survey

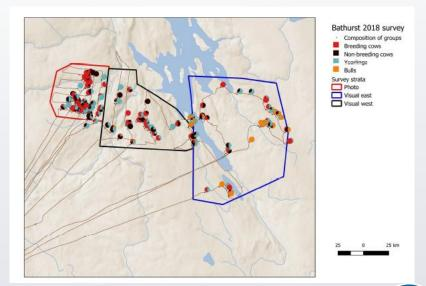
 Table 11: Summary of composition survey results on Bathurst calving ground June 2018 in photo and visual strata.

Stratum	# groups	Adult females			Yearlings	Bulls	Total caribou (1 yr+)
		Total	breeding	non- breeding			
Photo	80	1,517	1,134	383	242	0	1,759
Visual East Visual West	38 52	46 135	20 72	26 63	33 94	36 34	115 263

Cows	Bulls	Calves	Groups
940	532	431	39

Calving ground composition surveys are used to determine the proportion of breeding females, non-breeding females, yearlings, and bulls.

Fall composition surveys are used to determine the ratio between bulls and cows.

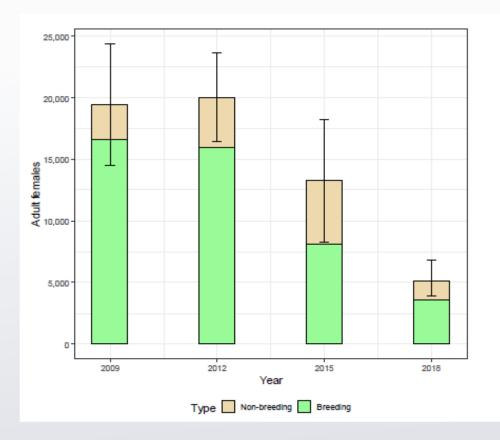






2018 Bathurst Caribou Herd Estimate

The estimate of adult Bathurst caribou (2 years old) is 8,207.







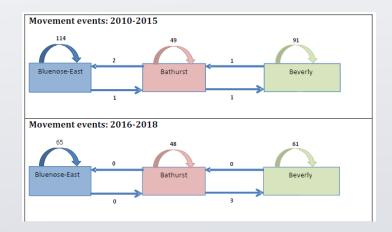
Estimation of Bathurst adults females, emigration to the Queen Maud Gulf

Emigration does happen between herds at an estimated rate of 3% switching and 97% fidelity in the Bathurst herd.

11 known Bathurst cow collars were used during the survey. Eight went to the traditional Bathurst calving ground and three collared caribou moved to the Beverly calving ground in the Queen Maud Gulf coastal calving area (30% of collared cows).

Movement of collared Bathurst bulls and females suggest an unexpected degree of movement into the inland area next to to the Queen Maud Gulf, after the two herds were mixed all winter.

However, this movement of Bathurst cows to the Beverly calving ground alone does not account for the significant decline in adult females (61%) or herd size (58.5%).







Population Demographic Indicators

Integrated Population Model estimate of cow survival is 0.82

Bull survival: 0.71 in 2017 compared to 0.72 in 2015.

Productivity 0.25





Harvest

	2016-2017	2017-2018	2018-2019
Nunavut	30	30	30
All users	30	30	30

The herd is naturally declining, and the harvest is not currently sustainable and needs to be managed as a risk.





Board Decision in Northwest Territories

 The Government of Northwest Territories (GNWT) made a recommendation for a herd-wide total allowable harvest of **0** caribou from the Bathurst Caribou herd following the 2018 survey results.

Due to the serious conservation concern, the harvest on the Bathurst is remaining 0 on the Bathurst Caribou herd.





The Department of Environment recommendations

The Government of Nunavut DOE supports the GNWT recommendation of a herdwide TAH of 0 for the Bathurst Caribou herd for Nunavut.

DOE also recommends:

- Community-based management initiatives that promote herd recovery;
- Increased monitoring efforts by conducting a population survey every two years, and a calving ground and fall composition survey every year.



⁶ל^μ THANK YOU QUANAQUTIN MERCI

